


Firemen's Relief and Retirement Fund a Fiduciary Fund of the City of McAllen, Texas

Financial Statements and Required Supplementary Information and Independent Auditor's Report



September 30, 2020

	Independent Auditor's Report1
	Management's Discussion and Analysis3
FIN	ANCIAL STATEMENTS:
	Statement of Fiduciary Net Position9
	Statement of Changes in Fiduciary Net Position10
	Notes to Financial Statements11
RE	QUIRED SUPPLEMENTARY INFORMATION:
	Schedule of: Changes in Net Pension Liability and Related Ratios; Investment Returns (Unaudited)29
	Schedule of: Contributions (Unaudited)30
GO	VERNMENT AUDITING STANDARDS:
	Report on Internal Control Over Financial Reporting and on Compliance and Other Matters Based on an Audit of Financial Statements Performed in Accordance With





Independent Auditor's Report

To the Pension Board of Trustees of the Firemen's Relief and Retirement Fund City of McAllen, Texas

Report on the Financial Statements

We have audited the accompanying financial statements of the Firemen's Relief and Retirement Fund of the City of McAllen, Texas (the Plan), a fiduciary fund of the City of McAllen, which comprise the statement of fiduciary net position as of September 30, 2020, and the related statement of changes in fiduciary net position for the year then ended, and the related notes to the financial statements.

Management's Responsibility for the Financial Statements

The Plan's Management is responsible for the preparation and fair presentation of these financial statements in accordance with accounting principles generally accepted in the United States of America; this includes the design, implementation, and maintenance of internal control relevant to the preparation and fair presentation of financial statements that are free from material misstatement, whether due to fraud or error.

Auditor's Responsibility

Our responsibility is to express an opinion on these financial statements based on our audit. We conducted our audit in accordance with auditing standards generally accepted in the United States of America and the standards applicable to financial audits contained in *Government Auditing Standards*, issued by the Comptroller General of the United States. Those standards require that we plan and perform the audit to obtain reasonable assurance about whether the financial statements are free from material misstatement.

An audit involves performing procedures to obtain audit evidence about the amounts and disclosures in the financial statements. The procedures selected depend on the auditor's judgment, including the assessment of the risks of material misstatement of the financial statements, whether due to fraud or error. In making those risk assessments, the auditor considers internal control relevant to the entity's preparation and fair presentation of the financial statements in order to design audit procedures that are appropriate in the circumstances, but not for the purpose of expressing an opinion on the effectiveness of the entity's internal control. Accordingly, we express no such opinion. An audit also includes evaluating the appropriateness of accounting policies used and the reasonableness of significant accounting estimates made by management, as well as evaluating the overall presentation of the financial statements.

We believe that the audit evidence we have obtained is sufficient and appropriate to provide a basis for our audit opinion.

Opinion

In our opinion, the financial statements referred to above present fairly, in all material respects, the financial position of the Plan as of September 30, 2020, and the respective changes in financial position for the year then ended in accordance with accounting principles generally accepted in the United States of America.

The Pension Board of Trustees of the Firemen's Relief and Retirement Fund City of McAllen, Texas

Emphasis of Matters

Fund Financial Statements

As discussed in Note 1, the financial statements present only the Plan, a fiduciary fund of the City of McAllen, Texas (the City) and do not purport to, and do not, present fairly the financial position of the City as of September 30, 2020, and the changes in its financial position for the year then ended in conformity with accounting principles generally accepted in the United States of America. Our opinion is not modified with respect to this matter.

Other Matters

Required Supplemental Information

Accounting principles generally accepted in the United States of America require that the Management's Discussion and Analysis and the Schedules of Changes in Net Pension Liability and Related Ratios, Schedule of Investment Returns, Schedule of Contributions and Notes to Required Supplementary Information be presented to supplement the financial statements. Such information, although not a part of the financial statements, is required by the Governmental Accounting Standards Board, who considers it to be an essential part of financial reporting for placing the financial statements in an appropriate operational, economic, or historical context. We have applied certain limited procedures to the required supplemental information in accordance with auditing standards generally accepted in the United States of America, which consisted of inquiries of management about the methods of preparing the information and comparing the information for consistency with management's responses to our inquiries, the financial statements, and other knowledge we obtained during our audit of the financial statements. We do not express an opinion or provide any assurance on the information because the limited procedures do not provide us with sufficient evidence to express an opinion or provide any assurance.

Other Reporting Required by Government Auditing Standards

In accordance with *Government Auditing Standards*, we have also issued our report dated March 22, 2021 on our consideration of the Plan's internal control over financial reporting and on our tests of its compliance with certain provisions of laws, regulations, contracts and grant agreements and other matters. The purpose of that report is to describe the scope of our testing of internal control over financial reporting and compliance and the results of that testing, and not to provide an opinion on the effectiveness of the Plan's internal control over financial reporting or on compliance. That report is an integral part of an audit performed in accordance with *Government Auditing Standards* in considering the Plan's internal control over financial reporting and compliance.

Weaver and Siduell, L.J.P.

WEAVER AND TIDWELL, L.L.P.

Austin, Texas March 22, 2021

MANAGEMENT'S DISCUSSION AND ANALYSIS

The following is management's discussion and analysis of the financial performance of the Firemen's Relief and Retirement Fund the ("Plan") of McAllen, Texas. It is presented as a narrative overview and analysis for the purpose of assisting the reader with interpreting key elements of the financial statements, notes to the financial statements, and required supplementary information.

OVERVIEW OF THE FINANCIAL STATEMENTS

Management's discussion and analysis is intended to serve as an introduction to the Plan basic financial statements, together with the related notes to the financial statements, required supplementary information, and the supporting schedules, all of which are described below:

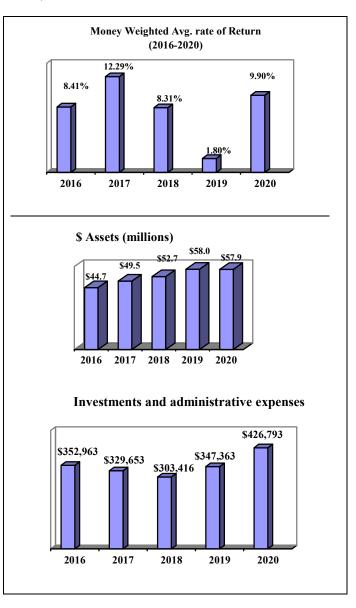
Fund Financial Statements:

Statement of Fiduciary Net Position – This statement reports the assets, liabilities, and resultant net position restricted for pension benefits. This statement should be read with the understanding that it discloses the Plan's financial position on September 30, 2020.

Statement of Changes in Fiduciary Net Position—This statement reports the results of operations during the years, categorically disclosing the additions to and deductions from plan net position. The net increase to plan assets on this statement support the change in net position restricted for pension benefits on the Statement of Fiduciary Net Position.

Notes to the Financial Statements:

The financial statement notes provide additional information that is essential to a full understanding of the date provided in the fund financial statements.



Firemen's Relief and Retirement Fund of McAllen, Texas Management's Discussion and Analysis September 30, 2020

THE PLAN FINANCIAL ANALYSIS

The plan provides retirement benefits to essentially all eligible firefighter employees. These benefits are funded through member contributions, employer contributions, and earnings on investments. Total net position held in trust for pension benefits at September 30, 2020 amounted to \$57,956,229.

Additions to Net Position

Additions to the Plan net position held in trust for pension benefits include contributions from members and employer and net investment income. Member contributions totaled \$1,545,731 and employer contributions amounted to \$1,675,942. The Plan recognized net investment gain of \$5,318,377. This net investment gain was attributable to a combination of the following: a market appreciation of \$2,310,745; interest and dividends of the portfolio in the amount of \$1,712,156; gain in the sale of investments during the year amounting to \$1,683,318; and investment management expenses in the amount of \$387,842.

Additions to Net Position	2020	2019
Member contributions	\$ 1,545,731	\$ 1,499,346
Employer contributions	1,675,942	1,625,691
Net investment income	5,318,377	2,006,816
Other	2,135	89
Total net additions	\$ 8,542,185	\$ 5,131,942

Deductions From Plan Net Position

Deductions from the Plan net position held in trust for pension benefits are comprised primarily of retirement benefit payments to the Plan retirees, survivors, and beneficiaries. Administrative expenses and refunds of contributions are also included as deductions. For 2020, benefit payments to retirees, survivors, and beneficiaries amounted to \$3,780,204. The administrative expenses amounted to \$38,950; and refunds to terminated employees–\$1,320 and DROP distribution–\$737,609. Seven beneficiaries were added during the year including one widow; three retirees died during this time period. The combination of these events added a net additional cost to the plan of approximately \$118,317.

Firemen's Relief and Retirement Fund of McAllen, Texas Management's Discussion and Analysis September 30, 2020

Deductions From Net Position	2020	2019
Benefit payments	\$ 3,780,204	\$ 3,518,772
Refund to terminated employees	1,320	140,882
Drop payments	737,609	138,167
Administrative expenses	38,950	37,403
Total deductions	\$ 4,558,083	\$ 3,835,224

Investments

Upon approval by the board of trustees, several realignments in the portfolio were made in accordance with the investment strategy. Total investments, exclusive of cash holdings and accrued interest receivable, amounted to \$57,692,032 at September 30, 2020. The estimated rate of return of the Plan was approximately 9.90% for the current year. The Plan's board of trustees and its consultant remain confident in the long-term potential of the portfolio to deliver upon the desired results of performance in excess of the actuarial requirement with appropriate levels of risk. The approach has served the Plan well historically and the Plan sees no reason to believe it is not attainable going forward.

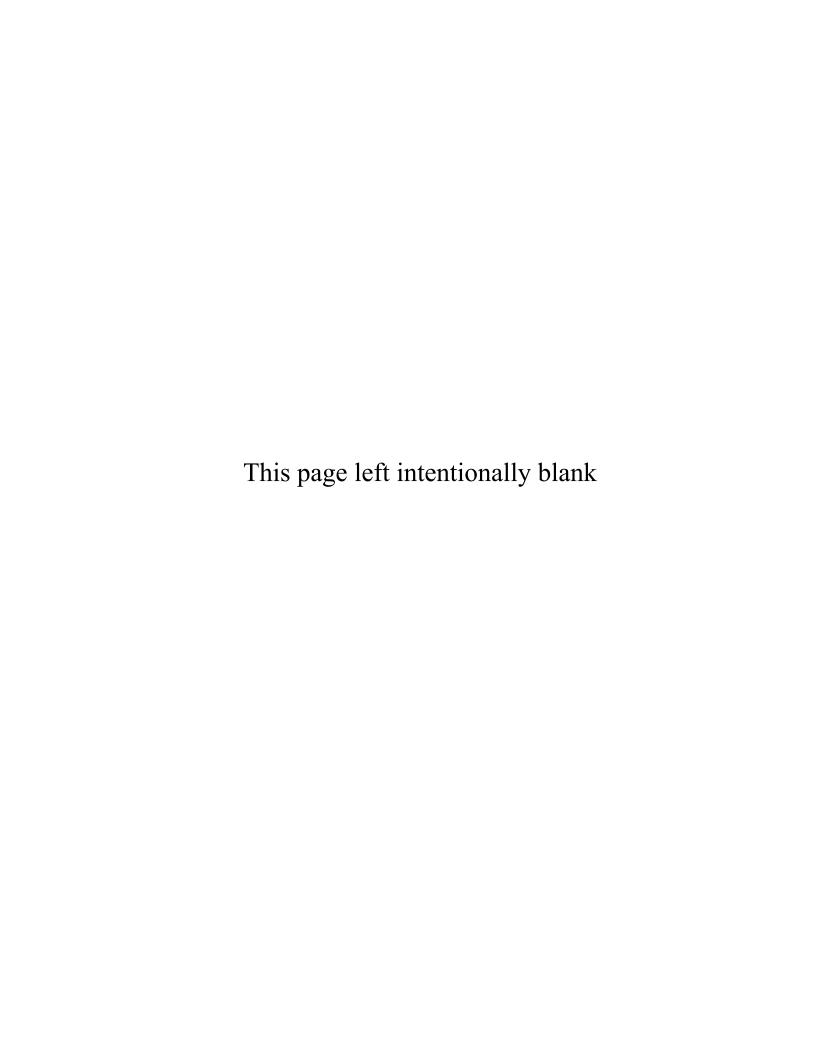
The following table represents the fair value of investments of the Plan:

Investments at Fair Value

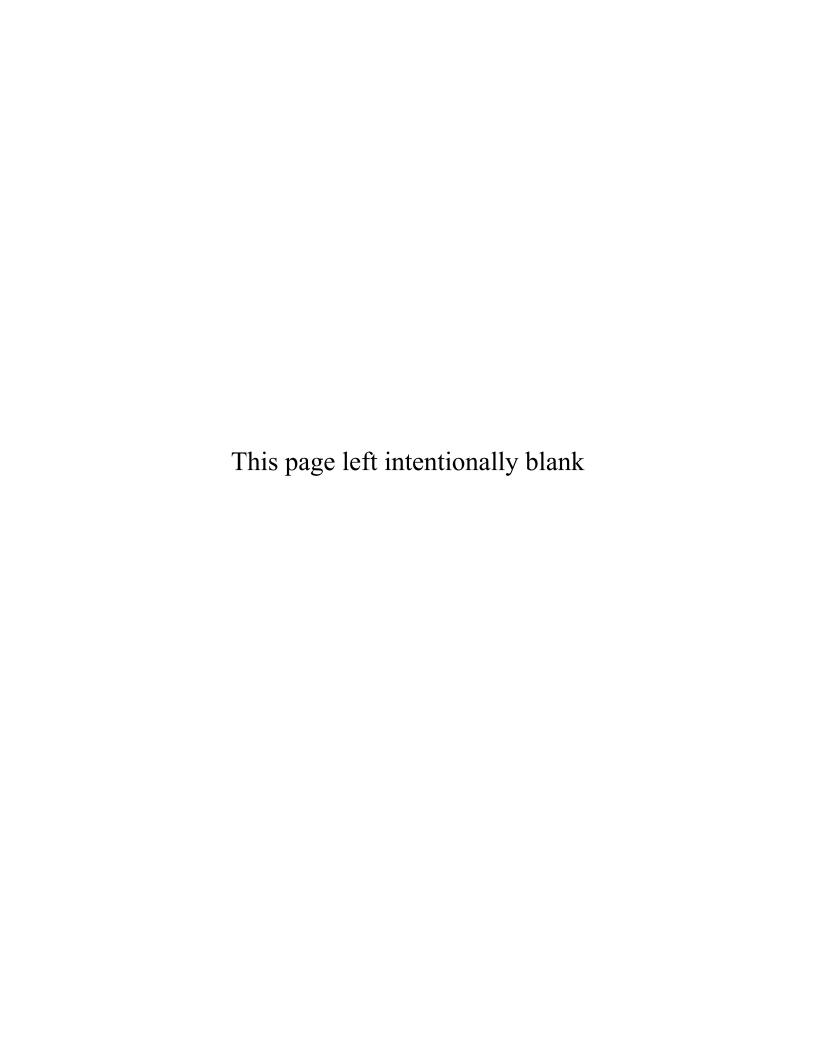
	 2020	 2019
Fixed income	\$ 2,955,467	\$ 2,712,942
Domestic and international equities	10,137,723	9,074,670
Mutual funds	21,321,576	20,644,518
Common collective trusts	8,275,826	8,221,260
Alternative investments	 15,001,440	 12,587,600
Total investments	\$ 57,692,032	\$ 53,240,990

REQUESTS FOR INFORMATION

This Annual Financial Report is designed to provide a general overview of the Firemen's Relief and Retirement Fund of McAllen, Texas finances for interested parties. Questions concerning any of the information provided herein, or requests for additional financial information, should be addressed to Firemen's Relief and Retirement Fund of McAllen, Texas, P.O. Box 220, McAllen, Texas 78505-0220.







Statement of Fiduciary Net Position

September 30, 2020

Assets

Cash and cash equivalents	\$	247,167
Investments at fair value		
Fixed income		2,955,467
Domestic and international equities	1	0,137,723
Mutual funds	2	21,321,576
Common collective trusts		8,275,826
Alternative investments	1	5,001,440
Total investments	5	57,692,032
Receivables		
Accrued interest receivable		17,030
Total assets	5	57,956,229
Liabilities		
Total liabilities		
Net position restricted for pension	\$ 5	57,956,229

The accompanying notes are an integral part of these statements.

Statement of Changes in Fiduciary Net Position

Year Ended September 30, 2020

Additions	
Contributions:	
Members	\$ 1,545,731
Employer	1,675,942
Other	2,135
Total contributions	3,223,808
Investment income:	
Net appreciation in fair value of investments	3,994,063
Interest and dividends	1,712,156
Total investment income	5,706,219
	(207.042)
Less investment expense	(387,842)
Net investment income	5,318,377
Total additions	8,542,185
Deductions	
Benefits paid directly to participants or beneficiaries	3,780,204
Refunds to terminated employees	1,320
DROP payments	737,609
Administrative expenses	38,950
Total deductions	4,558,083
Net increase in net position	3,984,102
Net position restricted for pension	
Beginning of year	53,972,127
End of year	\$ 57,956,229

The accompanying notes are an integral part of these statements.

Notes to Financial Statements

September 30, 2020

1. Plan Description

The provisions of Firemen's Relief and Retirement Fund of McAllen, Texas (the "Plan") are authorized by the Texas Local Fire Fighters' Retirement Act ("TLFFRA"). The following brief description of the Plan is provided for general information purposes only. The Plan agreement should be referred to for more complete information. The Plan has an actuarial valuation performed biennially in accordance with Governmental Accounting Standards Board ("GASB") Statement No. 67, Financial Reporting for Pension Plans—an amendment of GASB Statement No. 25. The most recent actuarial valuation was performed as of September 30, 2018. This valuation was rolled forward to September 30, 2020 in accordance with GASB No. 67.

Reporting Entity

The plan is sponsored by the City of McAllen, Texas (the "City"). The Plan does not purport and does not present the financial position or changes in financial position of the City as of any time or for any period. The Plan meets the criteria of a "fiduciary fund" of the City as established by GASB, and certain information regarding the Plan is included in the City's financial statements.

Plan Membership

The Pension Board of Trustees is the administrator of the Plan, which consists of seven board members, current and former fire fighters of the City, as well as certain beneficiaries of current and former fire fighters. The City is the only contributing employer. The fire fighters covered by the Plan also contribute to the Plan. The types of employees covered, as well as Plan membership data, are as follows:

Number of participants:	
Active members	181
Retirees and beneficiaries entitled to benefits	114
Retirees and beneficiaries entitled to, but not yet	<u>0</u>
receiving benefits	
Total Participants	<u>295</u>

Notes to Financial Statements

September 30, 2020

1. Plan Description (continued)

Plan Benefits

Service Retirement Benefits

A member is eligible for service retirement upon completion of 20 years of service and attainment of age 50. A member who retires under the service retirement provisions of the fund will receive a monthly benefit equal to the sum of (a), (b), and (c) where: (a) equal to 2.9 percent of the member's highest 60-month average salary for each of the member's years of service up to and including the 20th year of service and (b) equals the greater of 2.9 percent of the member's highest 60-month average salary, or \$58.00 per month for each of the member's 21st and 22nd years of service, and (c) equals \$58.00 per month for each year of service in excess of 22 years.

Disability Benefits

An active member who becomes disabled as defined in the plan will receive a monthly disability benefit. Separate disability benefits are provided for duty-related and off-duty disabilities. Disability benefits are payable in the same joint-and-survivor form as service retirement benefits. However, disability benefits stop if the member recovers to the point that he no longer meets the definition of disability under the fund. If the total monthly amount a disabled member receives from (a) the fund, (b) workers compensation, and (c) the City of McAllen, exceeds the member's monthly rate of pay as of his

date of disability, the amount payable from the fund will be reduced so that the member's benefit from all three sources, combined, does not exceed such rate of pay.

Duty-related death benefits, payable to a member's spouse for as long as they are living, equal the sum of (a) 38.67% of the member's highest 60-month average salary, (b) plus two-thirds of any additional service benefit earned by the member as of the date of their death. The death benefit is payable for life, but it ceases upon remarriage. Effective January 1, 2006 the widowed spouse of a member who completed 10 or more years of service prior to their death will have the death benefit payments terminated in the event of remarriage. In addition to the above spousal death benefit, each unmarried child of the member will receive a monthly benefit of 7.73 percent of the fire fighter's highest 60month average salary. Orphan benefits continue until the child reaches age 18. However, benefits will continue until age 22 for a child who is a full-time student. If the member's spouse dies or remarries, or if the member has no spouse on the date of their death, each eligible orphan will receive a monthly benefit of 15.47 percent of the member's highest 60-month average salary. Orphan benefits are continued for life for disabled children. The total of all benefits paid as a result of the death of an active fund member may not exceed the disability or retirement benefits such member had earned as of the date of their death. The total of all benefits paid as a result of the death of a retired member may not exceed the retirement benefit the member was receiving as of the date of their death. Benefits are reduced pro rata, if necessary, in order to satisfy these limitations.

Notes to Financial Statements

September 30, 2020

1. Plan Description (continued)

Termination Benefits

Members who terminate employment with less than 10 years of service will be entitled to the return of the excess of their contributions to the fund over the amount of any benefits they have received from the Plan. Such refunds will not include any interest on the members' contributions. If members terminate on or after the date they have completed 10 years of service but prior to the date they complete 20 years of service, they will be entitled to receive a monthly benefit, starting on the date they

would have both completed 20 years of service and attained age 50, had they remained in the service of the fire department.

The amount the members will receive will equal the monthly service retirement benefit they had accumulated on the date they separated from service with the fire department, multiplied by the vested percentage of the members.

The Deferred Retirement Option Plan (DROP)

A member is eligible to receive their benefits under the plan's DROP provision after they have both completed 20 years of service and attained age 53. The election to participate in the DROP may be made at the time the member elects to retire. The monthly retirement income payable to a member who retires under the DROP will equal their service retirement benefits under the plan based on highest 60-month average salary and years of service as of the member's DROP Eligibility Date. The member's benefit will be calculated, however using the benefit formula in effect on the member's actual date of retirement. A member's DROP Eligibility Date is the later of (a) the date the member meets the eligibility requirements for the DROP or (b) the date which is two years prior to the member's actual retirement date: Upon retirement, the member will receive—in addition to their monthly retirement benefit—a single payment equal to the sum of: (a) the total of the monthly retirement benefits the member would have received between his DROP Eligibility Date and the time they retired under the plan, and (b) the amount of monthly contributions that the member has made to the fund between their DROP Eligibility Date and the time they retired under the Plan. Since the member does not elect a DROP until actual retirement, Plan does not have any DROP accounts or liabilities reported for DROPS at September 30, 2020.

Notes to Financial Statements

September 30, 2020

2. Summary of Significant Accounting Policies and Plan Asset Matters

Organization

The Plan was created pursuant to the TLFFRA. The Plan provides pension, disability, death, and severance benefits to employees of the City's fire department and former volunteer firemen eligible to receive benefits pursuant to a single-employer defined benefit pension plan.

Basis of Accounting

The financial statements are prepared in conformity with accounting principles generally accepted in the United States of America for local governmental units as prescribed by the GASB. The financial statements are prepared using the accrual basis of accounting. Employee and employer contributions are recognized as revenues in the period in which employee services are performed. Benefits and refunds are recognized when due and payable in accordance with the terms of the Plan.

Cash Equivalents

For purposes of the statement of fiduciary net position, short-term, highly liquid investments are considered cash equivalents. Highly liquid investments are defined as investments with a maturity date of three months or less at time of purchase.

Valuation of Plan Investments

Fair value is the price that would be received to sell an asset or paid to transfer a liability in an orderly transaction between market participants at the measurement date. The Plan's investments are stated at fair value and, accordingly, unrealized appreciation and depreciation are reported in the statement of changes in fiduciary net position. The fair value of money market funds is considered to be the same as the cost of these investments due to their highly liquid nature. The fair value of common stocks and foreign equities are based on quoted market prices. The fair value of United States Government securities and corporate and foreign bonds are based on quotes from broker dealers or are valued using interest rate curves and credit spreads applied to the terms of the debt instrument (maturity and coupon interest rate) and considering the counter party rating. The Plan values investments in alternative funds based on its percentage investment in each such fund and are reported at net asset value (NAV). The estimated fair value of each fund is based on market conditions and information reported by the fund manager, and is generally based on the estimated fair value of each funds' underlying investments at the end of the reporting period.

Notes to Financial Statements

September 30, 2020

2. Summary of Significant Accounting Policies and Plan Asset Matters (continued)

Purchases and sales of investments are recorded on a trade-date basis and, accordingly, the related receivables and payables for any unsettled trades are recorded. Interest income and dividends are recorded on the accrual basis.

Federal Income Tax

The Plan is exempt from federal income tax pursuant to applicable regulations.

Estimates

The preparation of financial statements in conformity with accounting principles generally accepted in the United States of America requires the Plan administrator to make estimates and assumptions that affect certain reported amounts and disclosures. Accordingly, actual results may differ from those estimates.

3. Fiduciary Fund of the City of McAllen, Texas

Due to the level of oversight responsibility exercised, the Plan is included in the City's basic financial statements in the fiduciary fund section. Certain administrative functions are performed for the Plan by the City at no cost. The City is under no legal obligation to fund any unfunded pension obligations related to the Plan, other than to fund the actuarially determined annual required contribution. See note 10 for additional information.

4. Net Pension Liability of the City

Total pension liability is developed by subtracting the present value of future service costs from the present value of future benefits. The net pension liability is calculated by subtracting the plan fiduciary net position from the total pension liability. The components of the net pension liability of the City at September 30, 2020 were as follows:

Total pension liability	\$ 83,501,038
Plan fiduciary net pension	57,956,229
City's net pension liability	\$ 25,544,809
Fiduciary net position	
as a percentage of total pension liability	69.4%

Notes to Financial Statements

September 30, 2020

4. Net Pension Liability of the City (continued)

Actuarial Assumptions

The total pension liability was determined by an actuarial valuation as of September 30, 2018 which was rolled forward to the measurement date of September 30, 2020 revised to use a discount rate of 7.5%.

Valuation date September 30, 2018, rolled forward to September 30, 2020

Measurement date September 30, 2018

Actuarial cost method Entry age

Amortization method Level percentage of payroll, open

Actuarial assumptions:

Investment rate of return 7.5% per annum, net of pension plan investment expense,

including inflation

Projected salary increases 3.0% plus merit, step and longevity increases that vary by

service

Inflation 3.00% per year

Cost-of-living adjustment None Municipal bond rate 2.66%

Mortality PubS-2010 (public safety) total dataset mortality tables for

employees and for retirees (sex distinct), projected for mortality improvement generationally using the projection

scale MP-2018.

Other information There have been no benefit changes since the September

30, 2018 valuation date

The investment rate of return and the projected salary increases both used the same assumptions with regard to inflation. The long-term expected rate of return on pension plan investments was determined using a building-block method in which best estimates of expected future real rates of return are developed for each major asset class. These ranges are combined to produce the long-term expected rate of return by weighting the expected future real rates of return by the target allocation percentage and by adding expected inflation. Best estimates or arithmetic real rates of return for each major asset class included in the Plan's target allocation as of September 30, 2020 are summarized in the following table:

Notes to Financial Statements

September 30, 2020

4. Net Pension Liability of the City (continued)

• • •	,	Long-term expected
Asset class:	Target allocation	real rate of return
Equities		
Domestic all cap	32%	5.50%
International developed	16%	6.09%
Emerging markets	7%	7.37%
Fixed Income		
Global	8%	1.66%
Domestic core	5%	1.43%
Nontraditional	11%	2.38%
Alternatives		
Private real estate	10%	4.30%
Hedge funds	10%	3.15%
Cash	1%	0.15%
Total	100%	
Weighted average		4.46%

Discount Rate

The discount rate used to measure the total pension liability was 7.5%. No projection of cash flows was used to determine the discount rate because the September 30, 2018 actuarial valuation revised to reflect the new firefighter and city contribution rates effective October 1, 2020 showed that expected contributions would pay the normal cost and amortize the unfunded actuarial accrued liability (UAAL) in 32 years. Because of the 32-year amortization period of the UAAL, the pension plan's fiduciary net position is expected to be available to make all projected future benefit payments of current active and inactive members. Therefore, the long-term expected rate of return on pension plan investments of 7.5% was applied to all periods of projected benefit payments as the discount rate to determine the total pension liability.

Notes to Financial Statements

September 30, 2020

4. Net Pension Liability of the City (continued)

Sensitivity of the Net Pension Liability to Changes in the Discount Rate

The table below presents the net pension liability of the City calculated using the discount rate of 7.5%, as well as what the net pension liability would be if it were calculated using a discount rate that is one percentage point lower (6.5%) or one percentage point higher (8.5%).

One Percent	Current Discount	One Percent
Decrease	Rate	Increase
(6.5 Percent)	(7.5 Percent)	(8.5 Percent)
\$ 35,833,867	\$ 25,544,809	\$ 16,944,600
	Decrease (6.5 Percent)	Decrease Rate (6.5 Percent) (7.5 Percent)

Money-weighted rate of return

For the year ended September 30, 2020, the annual money weighted rate of return was calculated at 9.98%. The calculation was determined based on rate of return on pension plan investments, net of pension plan investment expense. Inputs to the money-weighted internal rate of return calculation were determined at least monthly.

5. Benefits

Benefit provisions are established under authority of the TLFFRA. Specific plan provisions are governed by a Plan document and a trust agreement executed by the Board of Trustees. The Plan document may be amended as provided in Section 7 of the Texas Fire Fighters' Retirement Act (Article 6243e. V.T.C.S.). Amending the Plan requires approval of any proposed change by an eligible actuary and a majority of the participating members of the Plan. Both the City and the members of the Plan have specific authority to appoint members of the Board of Trustees under the TLFFRA.

6. Contributions

The Plan's minimum required contribution provisions are established under Title 8, Subtitle A, Chapter 802, Subchapter B, Section 802.101 of the Texas Government Code and under Texas Pension Review Board Guidelines for Actuarial Soundness. Specific Plan contribution rates are governed by the Plan document. Changes in the members' or the City's contribution rate requires a plan amendment.

Notes to Financial Statements

September 30, 2020

6. Contributions (continued)

The contribution rates of the Plan members and the City are established under the terms of the Plan. An actuarial valuation is performed biennially to verify that Plan benefits and Plan contributions are in balance. Costs of administering the fund are paid from Plan assets.

Pursuant to the Plan document, a legal instrument binding both the City and its firefighters, the City of McAllen is required to match members' contributions. Benefits paid to former volunteer firefighters are funded by the City when paid to the former volunteer firefighters or beneficiaries. The City's contribution rate for the fiscal year ended September 30, 2020 was 13.00% of annual compensation and the member contribution rate was 12.00% respectively. Contributions required and paid into the fund as of September 30, 2020 were \$1,545,731 (members) and \$1,675,942 (employer).

7. Deposits with Financial Institutions and Investments

The deposits and investments of the Plan are held separately from those of the City. The TLFFRA authorizes the Plan to invest in:

- Obligations and securities of the United States, the state of Texas, or any county, city, or other political subdivision of the state of Texas;
- Savings and loan association accounts insured by the Federal Deposit Insurance Corporation;
- First lien real estate mortgage securities insured by the Federal Housing Administration;
- Corporate bonds and stocks;
- Guaranteed investment contracts offered by insurance companies;
- Money market funds;
- Mutual funds and other pooled funds;
- International stocks traded as American Depository Receipts;
- Derivatives; and
- Alternative investments.

Notes to Financial Statements

September 30, 2020

7. Deposits with Financial Institutions and Investments (continued)

Investments

Investments at fair value as of September 30, 2020 are as follows:

			Investment Policy of Asset
	Fair Value	% of Portfolio	Allocation
Equities:	_		
Domestic	\$ 18,413,549	32%	20-50%
International	21,321,576	37%	30-60%
Total equities	 39,735,125		
Fixed income:			
Treasury and agency securities			
corporate bonds and mutual funds	2,955,467		
Total fixed income	 2,955,467	5%	0-20%
Alternative funds	 15,001,440	26%	10-30%
Total investment portfolio	\$ 57,692,032	100%	

The Plan categorizes its fair value measurements within the fair value hierarchy established by *GASB Statement No. 72, Fair Value Measurement and Application*. The hierarchy is based on the valuation inputs used to measure the fair value of the asset. Level 1 inputs are quoted prices in active markets for identical assets; Level 2 inputs are significant other observable inputs, quoted market prices of similar assets in non-active markets, and inputs other than quoted that are observable either directly or indirectly; Level 3 are significant unobservable inputs and may include situations where there is minimal, if any, market activity.

Debt and equity securities classified in Level 1 of the fair value hierarchy are valued using prices quoted in active markets for those securities.

The Plan uses a matrix pricing model to measure the fair value of its government security investments, classified in Level 2 of the fair value hierarchy.

Commercial real estate securities classified in Level 3 are valued at fair value.

Notes to Financial Statements

September 30, 2020

7. Deposits with Financial Institutions and Investments (continued)

Fair Value Measurement

Investments at fair value as of September 30, 2020 using the fair value measurement are as follows:

Investment Type	Tot	al Fair Value	Level 1	Level 2	Level 3		
Equities							
Domestic Equity	\$	10,137,723	\$ 10,137,723	\$ -	\$	-	
Mutual Funds		21,321,576	4,967,001	16,354,575		-	
Fixed Income							
US Treasury Notes		1,704,599	1,704,599	-		-	
Mortgage Backed Securities		527,944	-	527,944		-	
Corporate Bonds		681,856	-	681,856		-	
Municipal Bonds		41,068	-	41,068		-	
Real Estate		743,159	-	-		743,159	
Total Investments at Fair Value	\$	35,157,925	\$ 16,809,323	\$ 17,605,443	\$	743,159	

Investments measured at the net asset value (NAV)

Hadaa Fuuda		Unfunded	Redemption	Redemption
Hedge Funds		Commitments	Frequency	Notice
Courage Credit Opportunities Offshore Fund III LP	719,664	-	(1)	(1)
Ironwood	3,217,393	-	Semi-annual	95 days
Terracap	1,443,202	-	(1)	(1)
Corry Capital	2,860,500	-	(2)	(2)
Pointer	3,083,081	-	(3)	(3)
Serenitas	2,814,184	-	(1)	(1)
Ironsides Opportunities Constitution Capital	120,257	-	(1)	(1)
Collective Investment Funds	8,275,826	-	Typically Daily	Less than 1 month
Total of Investments Measured at NAV	22,534,107			
Total Investments	\$ 57,692,032			

⁽¹⁾ These hedge funds are not redeemable. The Firemen's Relief and Retirement Fund receives distributions as the underlying assets of investments are sold/liquidated. Management estimates that the remaining four hedge funds (\$5,097,307 or 11.32%) will liquidate in 5-7 years.

⁽²⁾ The money invested with Corry Capital is locked up because the investment is a private equity style fund. It is a self-liquidating fund that will make distributions when there are realizations.

⁽³⁾ All capital is subject to an initial 24-month lockup, so the lockup on McAllen Firemen's Relief and Retirement Fund's initial investment of \$2.6M made on 4/1/18 expires on 4/1/20. Pointer has semi-annual redemptions at 6/30 and 12/31, where an investor has access to up to 50% of their capital at each date, with signed notification due by 3/15 and 9/15, respectively.

Notes to Financial Statements

September 30, 2020

7. Deposits with Financial Institutions and Investments (continued)

Courage Credit Opportunities Offshore Fund III, L.P.

The Fund invests all or substantially all of its investable assets in the Master Fund. The Master Fund's investment objective is to achieve investment returns while emphasizing stressed and distressed investments in financially troubled companies, including those of companies that may, or have, become involved in reorganization or bankruptcy proceedings. The fair value of the investment has been determined using the NAV per share (or its equivalent) of the investment.

Ironwood International Ltd.

The Fund was created for the purpose of trading and investing in investment funds. The Fund's investment objective is capital appreciation with limited variability of returns. The fund invests substantially all of its assets in Ironwood Partners LP (the Master Fund). The Master Fund invests in a number of pooled investment vehicles, which are each managed by a separate investment manager, and include investment strategies such as relative value, market neutral and low net equity, event-driven, and distressed and credit securities. The fair value of the investment has been determined using the NAV per share (or its equivalent) of the investment.

TerraCap Partners III

The Partnership is engaged in the acquisition and resale of value-add investments in real-estate and real-estate backed assets with a focus on opportunities in Florida and the Southeast. The fair value of the investment has been determined using the NAV per share (or its equivalent) of the investment.

CCA Longevity Fund VI, LP (Corry Capital)

The Partnership's primary investments consist of in-force, non-variable universal life insurance policies insuring the lives of individuals of at least seventy years of age who have a life expectancy as of the date of purchase between two and nine years at a price greater than the cash surrender value offered by the life insurance companies, but less than the face amount of or the death benefit payable under such policies. The fair value of the investment has been determined using the NAV per share (or its equivalent) of the investment.

Pointer Offshore, LTD

The Fund invests all or substantially all of its investable assets in the Master Fund. The Master Fund's investment objective is trading and investing in securities, private investment companies and other investments. The fair value of the investment has been determined using the NAV per share (or its equivalent) of the investment.

Notes to Financial Statements

September 30, 2020

7. Deposits with Financial Institutions and Investments (continued)

Serenitas Credit Gamma Offshore Fund, LTD

Serenitas is an open-ended investment partnership fund which was formed under the laws of the Cayman Islands and commenced operations on January 15, 2003. The master fund was organized for the purpose of trading and investing in a broad range of listed and unlisted securities and unlisted securities. A fair value hierarchy for inputs is used in measuring fair value that maximizes the use of observable inputs and minimizes the use of unobservable inputs by requiring that the most observable inputs are to be used when available.

Ironsides Opportunities Annex Fund, L.P. Investors

Ironsides Opportunities Annex Fund, L.P. is being established in response to current dislocation in the U.S. corporate credit markets. The Fund is expected to acquire, hold and dispose of investments primarily in secured debt, unsecured debt, and, to a lesser extent mezzanine investments and equity securities issued by primarily U.S. middle-market companies.

Common Collective Investment Funds

This category includes investments in JP Morgan US Equity Value Advantage Fund. Common Collective Trusts may have active or passive strategies in publicly traded equity and fixed income securities. The fair value of Common Collective Trust investments have been determined using the NAV provided by the administrators of the common collective trust. Common Collective Trusts usually have higher liquidity than other investment strategies valued at NAV.

Because of the complexity of the portfolio, the Board of Trustees uses a consultant to provide the guidance to accomplish the Plan's objectives. The Board also understands that return objectives can be achieved while assuming "market" volatility. The Board is willing to forgo potential return in strong markets in return for protection against a severe decline during weak periods.

Concentration of credit risk. As noted page 20, none of the sectors exceed their percentage of asset allocation. The Plan is diversified; with no one issue exceeding 5% of fiduciary net position. Under normal market conditions, the portfolio can be liquidated within one to two days if so desired. One of our alternate investments is Ironwood. Ironwood is eligible for redemption on a semi-annual basis with a 95-day formal notice.

Interest rate risk. Only the fixed income securities of the Plan are subject to interest rate risk due to the possibility that prevailing interest rates could change before the securities reach maturity. Securities that are subject to interest rate risk as of September 30, 2020 amount to \$2,955,467 and have weighted-average duration of 14.55 years. Duration is defined as the change in the value of a fixed income security that will result from a 1% change in interest rates. Duration is stated in years. For example, five year duration means the bond will decrease in value by 5% if interest rates rise 1% and increase in value by 5% if interest rates fall 1%. The investment policy is silent on the subject of interest risk. Securities that are subject to interest rate risk are shown in the following table.

Notes to Financial Statements

September 30, 2020

7. Deposits with Financial Institutions and Investments (continued)

Interest Rate Risk:	Weighted-Average
---------------------	------------------

Investment Type	Fan	r Value	Percentage of Total	Duration (Years)
Corporate bonds	\$	681,856	23.07%	12.96
US Treasury Notes		1,704,599	57.68%	5.74
Government Mortgage Back Securities		527,944	17.86%	4.00
Municipal Bonds		41,068	1.39%	35.50
Total fixed income investments	\$	2,955,467	100.00%	14.55

Custodial credit risk. Custodial credit risk is the risk that in the event of a failure of the counterparty, the Plan will not be able to recover the value of investments or collateral in possession of the counterparty. The Plan does not have a policy regarding custodial credit risk. The Plan does not have any cash deposits held with financial institutions and all investments are held in the name of the Plan.

Credit risk. Using Standard and Poor's rating system for fixed income securities as of September 30, 2020 the Plan's fixed income investments were rated as noted below. The investment policy is silent on the subject of credit risk.

			A-, A+,AA,						
Investment Type	Fair	· Value		A	AA-, AA+ BBB, BBB			BB, BBB+	
US Treasury Notes	\$	1,704,599			\$	1,704,599			
Mortgage Back Securities		527,944				527,944			
Corporate Bonds		681,856		84,097		376,917		220,842	
Municipal Bonds		41,068				41,068			
	\$	2,955,467	\$	84,097	\$	2,650,528	\$	220,842	

8. Risks and Uncertainties

The Plan invests in various investment securities. Investment securities are exposed to various risks such as interest rate, market rate, and credit risks. Due to the level of risk associated with certain investment securities, it is at least reasonably possible that changes in the value of investment securities will occur in the near term and those changes could materially affect the amounts reported in the statement of fiduciary net position.

Notes to Financial Statements

September 30, 2020

8. Risks and Uncertainties (continued)

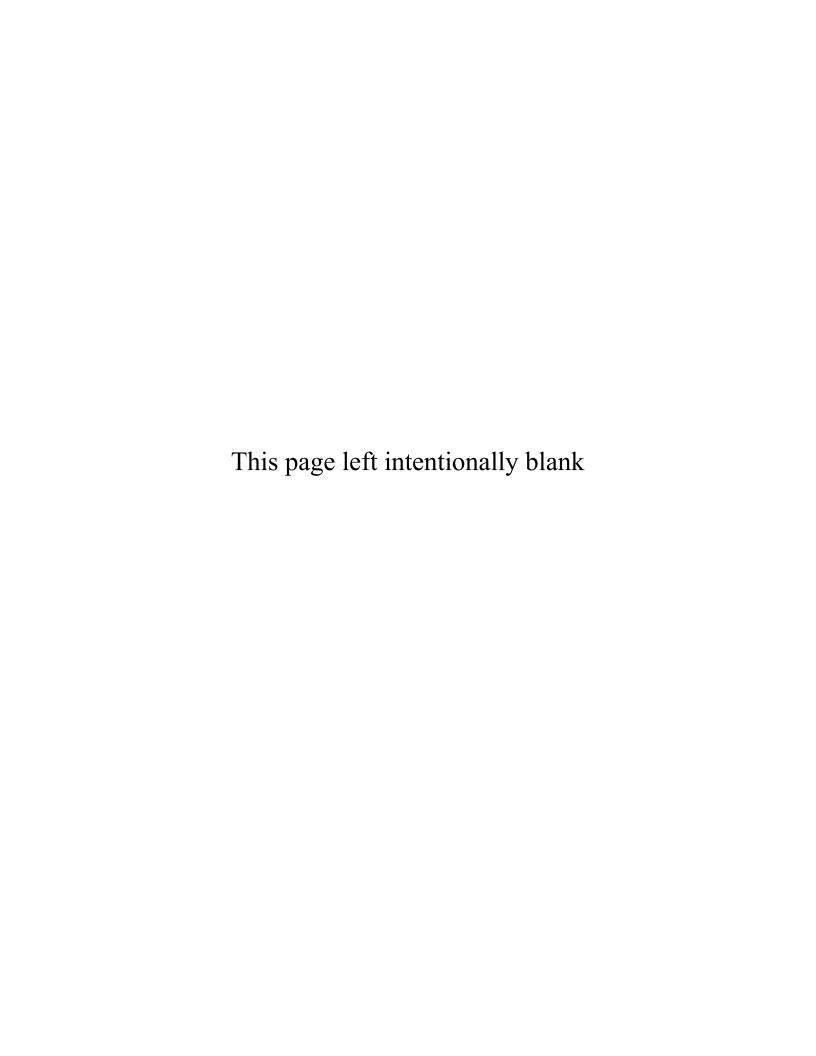
Plan contributions are made and the actuarial present value of accumulated plan benefits are reported based on certain assumptions pertaining to interest rates, inflation rates, and employee demographics, all of which are subject to change. Due to uncertainties inherent in the estimations and assumptions process, it is at least reasonably possible that changes in these estimates and assumptions in the near term would be material to the financial statements.

9. Change in State Oversight Agency

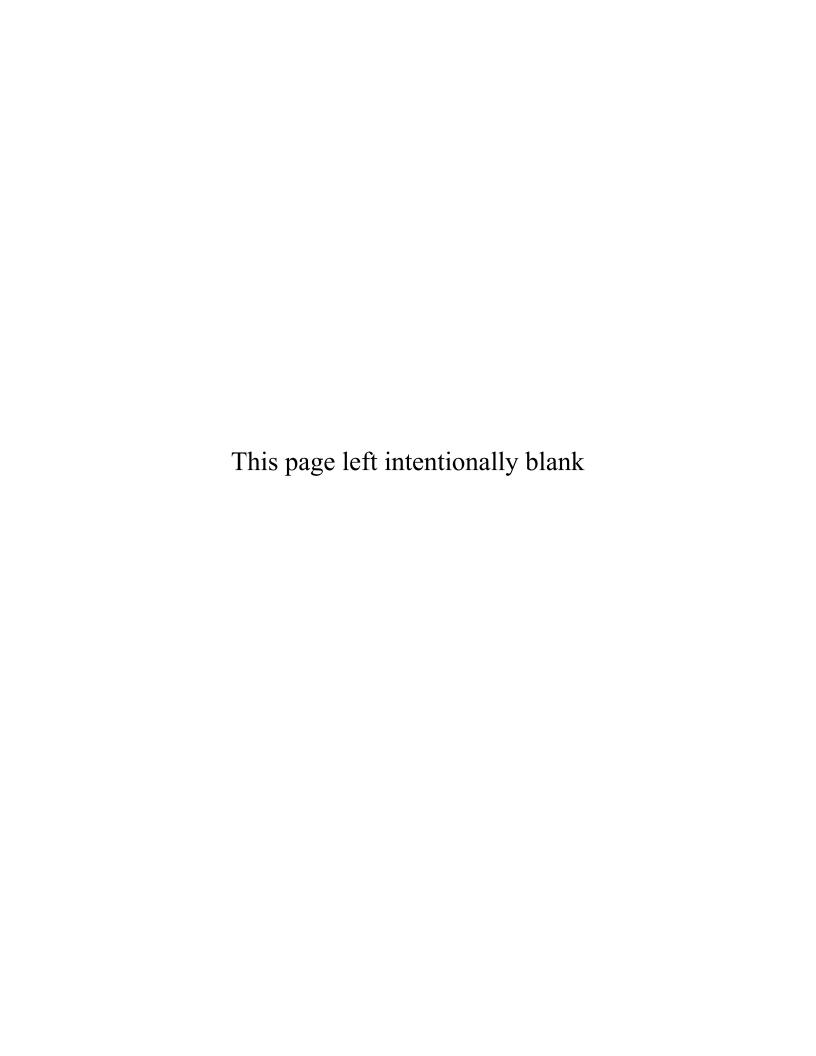
An agency from the State of Texas conducted a sunset review of the Texas Local Fire Fighters' Retirement agency. After the review, it was determined that this agency should be abolished and its duties were transferred to the Pension Review Board, another state agency. The Pension Review Board agency is currently assessing its additional responsibilities towards the local pension plans, which will now fall under its jurisdiction.

10. Funding Responsibility

In September 2003, Texas voters approved an amendment to the Texas Constitution, which provided that once certain benefits are granted to retirees, those benefits may not be subsequently reduced. It was codified as Article XVI, Section 66, of the Texas Constitution. The amendment applies only to the City of McAllen Firefighters' Relief and Retirement Plan. It further provided that the City and the retirement system that finance benefits under the retirement system are jointly responsible for ensuring that benefits are not reduced or otherwise impaired, which could potentially require the City to involuntarily increase its funding due to under-performing investments, plan improvements as well as other factors outside the control of the City. The amendment also permitted the City to be exempt from its requirements upon holding an election in which the majority of the votes favored the exemption. On May 15, 2004, a special City election was held, in which the majority of the voters voted in favor of exempting the City of McAllen and the McAllen Firefighters' Relief and Retirement Plan from the application of this amendment, Article XVI, Section 66 of the Texas Constitution.



REQUIRED SUPPLEMENTARY INFORMATION



Required Supplementary Information – (Unaudited)
Schedule of: Changes in Net Pension Liability and Related Ratios; Investment Returns

Anı	count Rate nual Increase in Payroll asurement Date	7.50% 4.25% <u>9/30/2014</u>	7.50% 4.00% <u>9/30/2015</u>	7.50% 4.00% <u>9/30/2016</u>		7.50% 4.00% <u>9/30/2017</u>		7.50% 4.00% <u>9/30/2018</u>	5.67% 3.00% <u>9/30/2019</u>		7.50% 3.00% <u>9/30/2020</u>
Tot	al Pension Liability										
1.	a. Service Cost (Pension benefits)b. Service Cost (Administrative expenses)c. Adjustment For Change in Attribution	\$ 1,549,238 23,959	\$ 1,778,456 46,070	\$ 1,544,544 352,963	\$	1,536,125 329,653	\$	1,636,993 303,416	\$ 1,612,284 347,363	\$	2,709,877 426,793
2. 3.	Period Interest Changes in Benefit Terms	4,841,219 -	- 4,884,830 -	982,134 5,130,946		5,361,757		5,631,214	5,715,164		5,697,831
4.	Difference Between Expected and Actual Experience	-	221,439	-		(1,202,731)		-	(6,083,899)		-
5.	Changes in Assumptions	-	(3,414,995)	-		-		-	23,055,865	((20,428,073)
6.	Benefit Payments (including refunds of member contributions)	(2,588,586)	(3,170,707)	(3,876,966)		(3,520,297)		(3,898,551)	(3,797,821)		(4,519,133)
7.	Net Change In Total Pension Liability	3,825,830	 345,093	 4,133,621	_	2,504,507		3,673,072	20,848,956	_	(16,112,705)
8.	Total Pension Liability-Beginning of the Year	64,282,664	68,108,494	68,453,587		72,587,208		75,091,715	78,764,787		99,613,743
9.	Total Pension Liability-End of the Year	\$ 68,108,494	\$ 68,453,587	\$ 72,587,208	\$	75,091,715	\$	78,764,787	\$ 99,613,743	\$	83,501,038
Pla	n Fiduciary Net Position										
10.	Contributions - employer	\$ 1,435,293	\$ 1,477,483	\$ 1,554,567	\$	1,498,194	\$	1,547,133	\$ 1,625,691	\$	1,675,942
11.	Contributions - members	1,214,786	1,223,445	1,265,734		1,266,209		1,360,361	1,499,435		1,547,867
12.	Expected Net Investment Income	2,525,951	3,376,943	3,119,711		5,489,970		4,256,675	2,002,776		5,318,376
13.	Projected vs Actual Earnings	-	(5,843,966)	748,008		-		-			-
14.	Benefit Payments (including refunds of member contributions)	(2,588,586)	(3,170,707)	(3,876,966)		(3,520,297)		(3,898,550)	(3,797,821)		(4,519,133)
15.	Expected Administrative Expenses	(23,959)	(46,070)	(352,963)		(33,822)		(49,519)	(37,403)		(38,950)
16.	Other	(1)	(1)	(302,703)		(55,022)		(15,815)	(57, 105)		-
17.	Net Changes in Plan Fiduciary Net Position	 2,563,484	 (2,982,873)	 2,458,091	_	4,700,254	_	3,216,100	1,292,678	_	3,984,102
18.	Plan Fiduciary Net Position-Beginning of	2,000,101	(2,502,075)	2, 100,071		.,,,,,,,,,,,,,,,,,,,,,,,,,,,,,,,,,,,,,,		3,210,100	1,2,2,0,0		3,70 1,102
	the Year	 42,720,353	 45,283,837	 42,300,964	_	44,759,055		49,459,309	52,675,409		53,968,087
	Plan Fiduciary Net Position-End of the Year	45,283,837	 42,300,964	 44,759,055		49,459,309		52,675,409	53,968,087		57,952,189
19.	Net Position Liability-End of the Year (line 9 minus line 18)	\$ 22,824,657	\$ 26,152,623	\$ 27,828,153	\$	25,632,406	\$	26,089,378	\$ 45,645,656	\$	25,548,849
20.	Plan Fiduciary Net Position as a Percentage of the Total Pension Liability-End of the Year	66.49%	61.80%	61.66%		65.87%		66.88%	54.18%		69.40%
21.	Covered Payroll	\$ 11,043,509	\$ 11,365,262	\$ 11,515,311	\$	11,524,569	\$	11,901,023	\$ 12,505,315	\$	12,891,862
22.	Net Pension Liability-End of the Year as a Percentage of Covered Payroll	206.68%	230.11%	241.66%		222.42%		219.22%	365.01%		198.18%
23.	Annual Money-weighted Rate of Return Net of Pension Plan	5.90%	-5.44%	8.54%		12.37%		8.70%	3.83%		9.98%

Note 1: In accordance with Paragraph 50 GASB Statement No. 67, this schedule only includes information which has been measured in conformity with Statement No. 67. Disclosures for years in which information was not developed in accordance with GASB 67 Statement have not been included.

Note 2: The Plan adjusted the Total Pension Liability for the estimated effect of a reduction in attribution period for employees expected to elect a BackDrop. The estimated effect is accounted for under item 1.c. above.

Required Supplementary Information - (Unaudited)
Schedule of Contributions

		(2) Contributions			(5)
	(1) Actuarial	in relation to the actuarially	(3) Contribution excess	(4)	Contributions as a percentage of covered
Fiscal Year	determined contribution	determined contribution	(deficiency) (2) -(1)	Covered payroll	payroll (2)/(4)
<u> </u>	Contribution	Contribution	(2)-(1)	payron	(2)/(4)
2011	1,234,674	1,234,674	-	8,996,407	13.72%
2012	1,287,288	1,287,288	-	8,996,407	14.31%
2013	1,337,910	1,337,910	-	9,361,646	14.29%
2014	1,435,293	1,435,293	-	11,043,509	13.00%
2015	1,477,483	1,477,483	-	11,365,262	13.00%
2016	1,554,567	1,554,567	-	11,515,311	13.50%
2017	1,498,194	1,498,194	-	11,524,569	13.00%
2018	1,547,133	1,547,133	-	11,901,023	13.00%
2019	1,625,691	1,625,691	-	12,505,315	13.00%
2020	1,675,942	1,675,942	-	12,891,862	13.00%

Required Supplementary Information - (Unaudited)
Schedule of Contributions

Actuarial Assumptions

The total pension liability was determined by an actuarial valuation as of September 30, 2018, which was rolled forward to the measurement date of September 30, 2020 revised to use a discount rate of 7.5%.

Valuation date September 30, 2018, rolled forward to September 30, 2020

Measurement date September 30, 2018

Actuarial cost method Entry age

Amortization method Level percentage of payroll, open

Actuarial assumptions:

Investment rate of return 7.5% per annum, net of pension plan investment expense,

including inflation

Projected salary increases 3.0% plus merit, step and longevity increases that vary by

service

Inflation 3.00% per year

Cost-of-living adjustment None Municipal bond rate 2.66%


Mortality PubS-2010 (public safety) total dataset mortality tables for

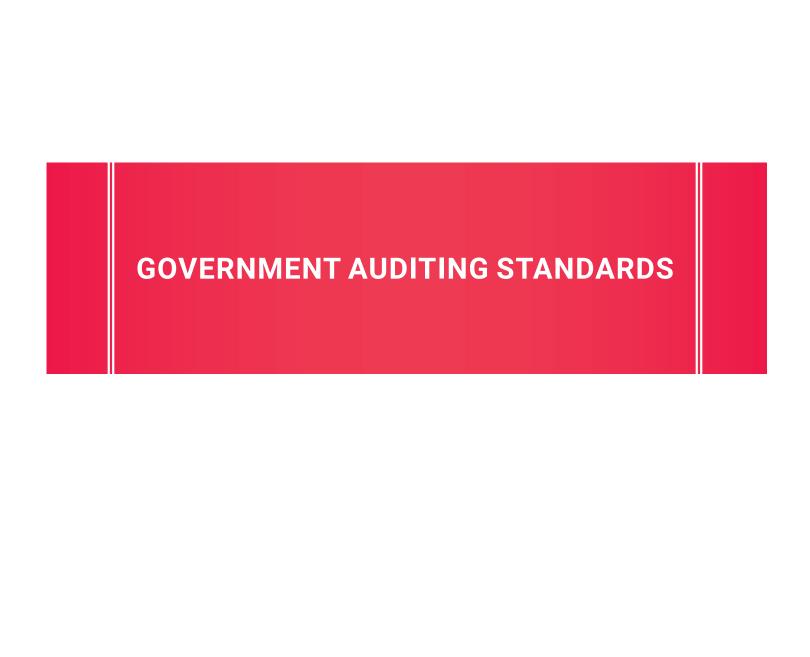
employees and for retirees (sex distinct), projected for mortality improvement generationally using the projection


scale MP-2018.

Other information There have been no benefit changes since the September

30, 2018 valuation date









Independent Auditor's Report on Internal Control over Financial Reporting and on Compliance and Other Matters Based on an Audit of Financial Statements Performed in Accordance with Government Auditing Standards

To the Pension Board of Trustees of the Firemen's Relief and Retirement Fund City of McAllen, Texas

We have audited, in accordance with auditing standards generally accepted in the United States of America and the standards applicable to financial audits contained in *Government Auditing Standards* issued by the Comptroller General of the United States, the financial statements of the Firemen's Relief and Retirement Fund (the Plan), a fiduciary fund of the City of McAllen, Texas (the City) as of and for the year ended September 30, 2020, and the related notes to the financial statements, which collectively comprise the Plan's basic financial statements, and have issued our report thereon dated March 22, 2021. The financial statements present only the financial position of the Plan, a fiduciary fund of the City, and do not purport to, and do not, present the financial position of the City, as of September 30, 2020, and the changes in financial position for the year then ended.

Internal Control over Financial Reporting

In planning and performing our audit of the financial statements, we considered the Plan's internal control over financial reporting (internal control) to determine audit procedures that are appropriate in the circumstances for the purpose of expressing our opinions on the financial statements, but not for the purpose of expressing an opinion on the effectiveness of internal control. Accordingly, we do not express an opinion on the effectiveness of the Plan's internal control.

A deficiency in internal control exists when the design or operation of a control does not allow management or employees, in the normal course of performing their assigned functions, to prevent, or detect and correct, misstatements on a timely basis. A material weakness is a deficiency, or a combination of deficiencies, in internal control, such that there is a reasonable possibility that a material misstatement of the Plan's financial statements will not be prevented, or detected and corrected, on a timely basis. A significant deficiency is a deficiency, or a combination of deficiencies, in internal control that is less severe than a material weakness, yet important enough to merit attention by those charged with governance.

Our consideration of internal control was for the limited purpose described in the first paragraph of this section and was not designed to identify all deficiencies in internal control that might be material weaknesses or significant deficiencies. Given these limitations, during our audit we did not identify any deficiencies in the Plan's internal control that we consider to be material weaknesses. However, material weaknesses may exist that have not been identified.

Compliance and Other Matters

As part of obtaining reasonable assurance about whether the Plan's financial statements are free from material misstatement, we performed tests of its compliance with certain provisions of laws, regulations, contracts, and grant agreements, noncompliance with which could have a direct and material effect on the determination of financial statement amounts. However, providing an opinion on compliance with those provisions was not an objective of our audit, and accordingly, we do not express such an opinion. The results of our tests disclosed no instances of noncompliance or other matters that are required to be reported under *Government Auditing Standards*.

Weaver and Tidwell, L.L.P. 1601 South MoPac Expressway, Suite D250 | Austin, Texas 78746

The Pension Board of Trustees of the Firemen's Relief and Retirement Fund City of McAllen, Texas

Purpose of this Report

The purpose of this report is solely to describe the scope of our testing of internal control and compliance and the results of that testing, and not to provide an opinion on the effectiveness of the Plan's internal control or on compliance. This report is an integral part of an audit performed in accordance with *Government Auditing Standards* in considering the Plan's internal control and compliance. Accordingly, this communication is not suitable for any other purpose.

Weaver and Siduell, L.L.P.

WEAVER AND TIDWELL, L.L.P.

Austin, Texas March 22, 2021